
20, NO PRICE INCREASE.

MAINTAINED

THE BATH MAKERS

bcdesigns

JULY 2017



"Our focus is on timeless, authentic design that holds its own in the bathroom market. From period reproductions to cutting edge originals, BC Designs has it all."

A little history

BC Designs is based within the Essex countryside and prides itself on quality, innovation and originality. Started in 1999 by British designer Barrie Cutchie, who has been at the forefront of bathroom innovation and design for over thirty years, BC Designs has become a well respected design house that offers beautifully crafted products in all areas of the bathroom market.

BC Designs' bathroom collections and freestanding baths have been imitated, but never matched, the world over and include unique materials such as Cian® and Acrymite®.

Setting standards

With the new 2017 brochure, BC Designs have widened their range of products to enhance your bathroom even further.

With the introduction of new baths and the excellent Victrion traditional taps and showers they have again set the standard for others to follow. With emphasis on comfort and detail, all products are fully guaranteed to give you complete peace of mind.

Discover your perfect bath

CLASSIC ROLLTOP

CIAN® SOLID SURFACE Page 17

CONTEMPORARY ACRYMITE® Page 37


VICTRION STAND Page 49

BRASSWARE & ACCESSORIES

Page 53

LIGHTING Page 60





CLASSIC ROLLTOP

— *O* —

At BC Designs we know and love classic design and materials but also appreciate the value of modern techniques. Each traditional rolltop bath reproduction is crafted with the original in mind but in modern materials for comfort and ease of installation. Bespoke painted colours are hand painted in our workshop to create a finish that is authentic and individual.



BOAT

Polished Cast Aluminium Bath

The classic Boat bath cast in solid marine grade aluminium and bonded with an acrylic liner for maximum heat retention. Beautifully finished to reproduce the 'reclaimed bath' look of authenticity but much lighter than cast iron alternatives.

£ 3,915.83 Exc. VAT £ 4,699.00 Inc. VAT Code BAR205

* We can paint this bath for you

Choose any Little Greene Paint Company or Farrow & Ball exterior eggshell finish to suit your decor. Please allow 14 working days for delivery depending on paint availability.

£ 245.00 Exc. VAT £ 294.00 Inc. VAT

Code BAZ901

See page 50 for more information

Compatible wastes

See page 58 for alternative finishes.

Plug & Chain (with stowaway) Concealed £ 28.33 Exc. VAT £ 34.00 Inc. VAT Code WAS020

Push Down Concealed £ 99.17 Exc. VAT £ 119.00 Inc. VAT Code WAS040

Plug & Chain (with stowaway) Exposed £ 109.17 Exc. VAT £ 131.00 Inc. VAT Code WAS030

Push Down Exposed £ 149.17 Exc. VAT £ 179.00 Inc. VAT Code WAS050

Pictur

Shown with Victrion Lever bath shower mixer with floorstanding legs. *See page 55*.

Specifications

Material	Bonded Acrylic Liner/
	Cast Aluminium Outer
Height	710mm*
Length	1640mm*
Width	685mm*
Capacity	150 ltrs
Dry Weight	110 Kg
Finish	Polished Aluminium
Mounting Type	Floor
Overflow Hole	51mm Ø
Waste	Not Included

Important

- 1) When a trap is fitted to this bath, it will protrude below the floor level. Therefore, a small floor recess will have to be made to allow for that.
- 2) There is a mouse hole at the rear of the plinth for waste pipe exit and overflow as standard. If the waste pipe work exits under floor, we can supply with just a hole for the overflow pipe. If required please state when ordering.
- 3) The provenance of this product is reproducing the "reclaimed" look of authenticity. The outer is hand polished. There will be small pin holes, dimples and colour variations due to that process, and these should be viewed in this light.

Note

* All dimensions are approximate due to manufacturing tolerances.



BOAT

Double-skinned Acrylic Bath

A double skinned acrylic version of the classic Boat bath in a gloss white finish.

1580 x 750mm

£ 1,124.17 Exc. VAT

Code BAS063

1700 x 750mm

£ 1,165.83 Exc. VAT

Code BAS065

1800 x 800mm

£ 1,207.50 Exc. VAT

Code BAS070

* We can paint this bath for you

Choose any Little Greene Paint Company or Farrow & Ball exterior eggshell finish to suit your decor. Please allow 14 working days for delivery depending on paint availability.

£ 245.00 Exc. VAT £ 294.00 Inc. VAT

Code BAZ901

Compatible wastes

Plug & Chain (with stowaway) Concealed £ 28.33 Exc. VAT Code WAS020

Push Down Concealed £ 99.17 Exc. VAT Code WAS040

Plug & Chain (with stowaway) Exposed Code WAS030

Push Down Exposed Code WAS050

Specifications

Material	Acrylic
Finish	Gloss White
Mounting Type	Floor
Overflow Hole	51mm ø
Waste	Not Included

1580mm:

Height	646mm*
Length	1580mm*
Width	750mm*
Capacity	180 ltrs
Dry Weight	36 Kg

1700mm:

Height	710mm*
Length	1700mm*
Width	750mm*
Capacity	190 ltrs
Dry Weight	37 Kg

1800mm:

Height	710mm*
Length	1800mm*
Width	800mm*
Capacity	220 ltrs
Dry Weight	45 Kg

 $\ensuremath{\mbox{{\bf \star}}}$ All dimensions are approximate due to manufacturing tolerances.



EXCELSIOR

Polished Aluminium Bath

The Excelsior bath is a grand statement bathtub, cast in solid marine grade aluminium and bonded with an acrylic liner for maximum heat retention.

With plinth

£ 4,165.83 Exc. VAT £ 4,999.00 Inc. VAT

Code BAR030

With feet

£ 3,749.17 Exc. VAT £ 4,499.00 Inc. VAT

Code BAR035

* We can paint this bath for you

Choose any Little Greene Paint Company or Farrow & Ball exterior eggshell finish to suit your decor. Please allow 14 working days for delivery depending on paint availability.

£ 245.00 Exc. VAT £ 294.00 Inc. VAT

Code BAZ901

ee page 50 for more information.

Compatible wastes

See page 58 for alternative finishes.

Plug & Chain (with stowaway) Concealed £ 28.33 Exc. VAT £ 34.00 Inc. VAT Code WAS020

Plug & Chain (with stowaway) Exposed £ 109.17 Exc. VAT £ 131.00 Inc. VAT Code WAS030

Push Down Concealed £ 99.17 Exc. VAT £ 119.00 Inc. VAT Code WAS040

Push Down Exposed £ 149.17 *Exc. VAT* £ 179.00 *Inc. VAT Code* WAS050

Specifications

Material	Gloss White/Polished Aluminium Outer
Length	1780mm*
Width	760mm*
Capacity	190 ltrs
Dry Weight	110 Kg
Finish	Polished Aluminium
Mounting Type	Floor
Waste	Not Included

With plinth:

H	Height	685mm*

With feet:

Height	755mm*




Important

- 1) When a trap is fitted to this bath, it will protrude below the floor level. Therefore, a small floor recess will have to be made to allow for that.
- 2) There is a mouse hole at the rear of the plinth for waste pipe exit and overflow as standard. If the waste pipe work exits under floor, we can supply with just a hole for the overflow pipe. If required please state when ordering.
- 3) The provenance of this product is reproducing the "reclaimed" look of authenticity. The outer is hand polished. There will be small pin holes, dimples and colour variations due to that process, and these should be viewed in this light.

Not

* All dimensions are approximate due to manufacturing tolerances.



EXCELSIOR

Acrylic Bath

A lighter, acrylic version of the double ended Excelsior bathtub with deep inner and generous bathing space. The Excelsior is available with a polished aluminium plinth or cast feet.

Acrylic with plinth

£ 1,665.83 Exc. VAT £ 1,999.00 Inc. VAT

Code BAR015

Acrylic with feet

Feet or plinth can be removed for ease of installation.

£ 1,165.83 Exc. VAT £ 1,399.00 Inc. VAT

Code BAR020

* We can paint this bath for you

Choose any Little Greene Paint Company or Farrow & Ball exterior eggshell finish to suit your decor. Please allow 14 working days for delivery depending on paint availability.

£ 245.00 Exc. VAT £ 294.00 Inc. VAT

Code BAZ901

See page 50 for more information.

Compatible wastes

See page 58 for alternative finishes.

Plug & Chain (with stowaway) Concealed £ 28.33 Exc. VAT £ 34.00 Inc. VAT Code WAS020

Push Down Concealed £ 99.17 Exc. VAT £ 119.00 Inc. VAT Code WAS040

Plug & Chain (with stowaway) Exposed £ 109.17 Exc. VAT £ 131.00 Inc. VAT Code WAS030

Push Down Exposed £ 149.17 Exc. VAT £ 179.00 Inc. VAT Code WAS050

Picture

Shown with Victrion Crosshead three-hole bath filler. See page 54.

Specifications

Material	Acrylic Body/Cast
	Aluminium Plinth
Length	1780mm*
Width	760mm*
Capacity	190 ltrs
Dry Weight	65 Kg
Finish	Gloss White/Polished Aluminium Plinth
Mounting Type	Floor
Waste	Not Included

With plinth:

|--|

With feet:

|--|



Important

- 1) When a trap is fitted to this bath, it will protrude below the floor level. Therefore, a small floor recess will have to be made under the bath to allow for that.
- 2) There is a mouse hole at the rear of the plinth for waste pipe exit and overflow as standard. If the waste pipe work exits under floor, we can supply with just a hole for the overflow pipe. If required please state when ordering.

Note

* All dimensions are approximate due to manufacturing tolerances.



CAST IN CIAN®

THE FINEST SOLID SURFACE MATERIAL

— *0* —

Our exclusive Cian® material is a first in its class and is manufactured from the highest quality raw materials. It is highly durable, stain resistant, non-porous, scratch resistant and retains heat for the perfect long soak. Due to its unique properties it allows BC Designs to create classic as well as cutting edge shapes that feel wonderful to bathe in.



BAMPTON

Inspired by the early 20th century fire clay baths, Bampton is made from our unique Cian® material for better durability and heat-retention. It has a very large bathing area, due to the thin rim achieved in this single casting, yet is a space saver at only 1555mm long. Available in a white polished finish.

£ 2,165.83 Exc. VAT £ 2,599.00 *Inc. VAT*

Code BAB032

Compatible wastes See page 58 for alternative finishes.

Plug & Chain (with stowaway) Exposed £ 109.00 *Exc. VAT* £ 130.80 *Inc. VAT* Code WAS030

BAMPTON BASIN

£ 415.83 Exc. VAT Code BAB130

Push down waste for basin £ 39.17 Exc. VAT Code WAS220



Specifications

Material	Cian® Solid Surface
Height	555mm
Length	1555mm
Width	740mm
Capacity	168 litres
Dry Weight	98 kg
Finish	Gloss White
Mounting Type	Floor
Waste	Not Included



Basin:

Material	Cian® Solid Surface
Height	160mm
Length	535mm
Width	390mm
Finish	Gloss White

Shown with Victrion Crosshead three-hole bath filler.

Important

The provenance of this product is reproducing the authentic look of early 20th century manufacturing. There will be slight undulations and blemishes in the finish and these should be viewed in this light.



FITZROY

The Fitzroy bath is an authentic reproduction of the old 20th century Fireclay bath design but cast in our modern, hand finished Cian® solid surface material. The Fitzroy is single ended with a built in tap ledge for optional brassware installation. The Fitzroy comes supplied with four solid cast ball feet in Cian®.

Tapholes and overflow can be cut into this bath if required.

£ 2,499.17 Exc. VAT £ 2,999.00 Inc. VAT

Code BAB049

Compatible wastes See page 58 for alternative finishes.

Plug & Chain (with stowaway) Exposed £ 109.17 Exc. VAT Code WAS030

Push Down Exposed Code WAS050

Specifications

Material	Cian® Solid Surface
Height	630mm
Length	1715mm
Width	820mm
Capacity	190 ltrs
Dry Weight	110 Kg
Finish	Gloss White
Mounting Type	Floor
Waste	Not Included

Shown with Victrion Lever bath shower mixer with freestanding legs. See page 55.

Important

The provenance of this product is reproducing the authentic look of early 20th century manufacturing. There will be slight undulations and blemishes in the finish and these should be viewed in this light.



CASINI

The Casini is a one-piece Cian® casting with stunning outside detail that can only be achieved with our specialist moulding process. A fusion of classic and contemporary design, its thin rim gives a generous and comfortable bathing area.

The Casini comes supplied with a push down waste in chrome. The Casini has a matt outer and a gloss inner.

£ 2,749.17 Exc. VAT

Code BAB049

Push down waste

£ 65.00 Exc. VAT £78.00 Inc. VAT

Code WAS110

when bought separate

Picture

Shown with Victrion Crosshead bath shower mixer with freestanding legs. *See page 54*.

Specifications

Material	Cian® Solid Surface
Height	570mm
Length	1680mm
Width	750mm
Capacity	180 ltrs
Dry Weight	120 Kg
Finish	White Gloss
	Inner/Matt Outer
Mounting Type	Floor
Waste	Included

Note

When a trap is fitted to this bath, it will protrude below the floor level. Therefore, a small floor recess will have to be made under the bath to allow for that.

Important

The Casini does not have an overflow.



SENATOR

The Senator bath is an authentic reproduction of the old 20th century Fireclay bath design but cast in our modern Cian® solid surface material. The Senator has a huge bathing area and is hand finished which makes it a unique and authentic centrepiece. It is available with or without bun feet.

Without feet

£ 3,332.50 Exc. VAT

Code BAB045

With feet

£ 3,690.00 Exc. VAT £ 4,428.00 Inc. VAT

Code BAB045 + BAB047

Compatible wastes

See page 58 for alternative finishes

Plug & Chain (with stowaway) Concealed £ 28.33 Exc. VAT £ 34.00 Inc. VAT Code WAS020

Push Down Concealed £ 99.17 Esc. VAT £ 119.00 Inc. VAT Code WAS040

Specifications

Material	Cian® Solid Surface
Height	615mm
	+ 128mm with feet
Length	1804mm
Width	850mm
Capacity	190 ltrs
Dry Weight	130 Kg
Finish	Gloss White
Mounting Type	Floor
Waste	Not Included



ımportanı

It is **not** possible to fit an overflow filler to this bath.

The provenance of this product is reproducing the authentic look of early 20th century manufacturing. There will be slight undulations and blemishes in the finish and these should be viewed in this light.

Picture

Shown with Victrion triple exposed valve, 8" head and spout. *See page 57.*



KURV

The popular Kurv Cian® solid-surface bath is a combination of trend setting design and technical achievement. The minimalist Kurv bath is both comfortable and stylish to enhance any bathroom. Being rimless, the Kurv has a generous bathing area.

The Kurv bath is supplied with a push down waste in chrome.

£ 2,749.17 Exc. VAT £ 3,299.00 Inc. VAT

Code BAB005

With plinth

£ 3,106.67 Exc. VAT £ 3,728.00 Inc. VAT

Code BAB005 + BAB007

KURV BASIN

£ 357.50 Exc. VAT £ 429.00 Inc. VAT

Code BAB105

Push down waste for basin

£ 39.17 Exc. VAT £ 47.00 Inc. VAT Code WAS220



Specifications

Material	Cian® Solid Surface
Height	560mm
Length	1890mm
Width	900mm
Capacity	180 ltrs
Dry Weight	94 Kg
Finish	Gloss White
Mounting Type	Floor
Waste	Included

Plinth:

Material	GRP
Height	80mm



Basin:

Material	Cian® Solid Surface
Height	163mm
Length	615mm
Width	360mm
Finish	Gloss White

- 1) There is a limited void under this bath, therefore the trap and waste will need to be installed under floor level. If this is not possible there is a separate plinth available to raise the level of the bath. Please order at the same time as ordering the bath as the plinth will need to be individually matched in our workshop.
- 2) This bath has an overflow built into the side.
- 3) It is therefore **not** possible to fit an overflow filler to this bath.



TASSE

The oval Tasse bath's delicately simple design is coupled with a generous bathing area and all the properties of BC Designs' exclusive Cian® material.

The Tasse bath comes with a push down waste in chrome.

£ 2,499.17 Exc. VAT £ 2,999.00 Inc. VAT Code BAB010

TASSE BASIN

£ 357.50 Exc. VAT £ 429.00 Inc. VAT Code BAB110

Push down waste for basin

£ 39.17 Exc. VAT £ 47.00 Inc. VAT Code WAS220

Specifications

Material	Cian® Solid Surface
Height	685mm
Length	1770mm
Width	880mm
Capacity	180 ltrs
Dry Weight	92 Kg
Finish	Gloss White
Mounting Type	Floor
Waste	Included



Basin:

Material	Cian® Solid Surface
Height	145mm
Length	575mm
Width	345mm
Finish	Gloss White

- There is sufficient void under this bath to accommodate a low level trap and waste pipe work.
- If it is necessary to bring waste pipe work out above the floor please seek advice from BC Designs prior to installation.
- 3) This bath has an overflow built into the body of the bath.
- 4) It is therefore **not** possible to fit an overflow filler to this bath.



GIO

The spacious Gio bath is the archetypal egg-shaped bath with a huge bathing area. Cast in gloss white Cian® it features a built in overflow that is hidden seamlessly within the bath for a smooth, contemporary finish.

The Gio bath comes with a push down waste in chrome.

£ 2,499.17 Exc. VAT £ 2,999.00 Inc. VAT

Code BAB062

GIO BASIN

£ 357.50 Exc. VAT £ 429.00 Inc. VAT

Code BAB110

Push down waste for basin

£ 39.17 Exc. VAT £ 47.00 Inc. VAT Code WAS220

Specifications


Material	Cian® Solid Surface
Height	535mm
Length	1645mm
Width	935mm
Capacity	180 ltrs
Dry Weight	94 Kg
Finish	Gloss White
Mounting Type	Floor
Waste	Included



Basin:

Material	Cian® Solid Surface
Height	145mm
Length	575mm
Width	345mm
Finish	Gloss White

- There is sufficient void under this bath to accommodate a low level trap and waste pipe work
- 2) If it is necessary to bring waste pipe work out above the floor please seek advice from BC Designs prior to installation.
- 3) This bath has an overflow built into the body of the bath.
- 4) It is **not** possible to fit an overflow filler to this bath.



VIVE

Small in size, but surprisingly spacious, the Vive bath is a versatile bath that suits compact and generous spaces alike. It is cast in Cian® and hand finished for a luxurious bathing experience.

The Vive bath comes with a push down waste in chrome.

£ 2,415.83 Exc. VAT £ 2,899.00 Inc. VAT

Code BAB064

VIVE BASIN

£ 357.50 Exc. VAT £ 429.00 Inc. VAT Code BAB164

Push down waste for basin

£ 39.17 Exc. VAT £ 47.00 Inc. VAT Code WAS220

Specifications

Material	Cian® Solid Surface
Height	530mm
Length	1610mm
Width	750mm
Capacity	180 ltrs
Dry Weight	94 Kg
Finish	Gloss White
Mounting Type	Floor
Waste	Included



Basin:

Material	Cian® Solid Surface
Height	135mm
Length	530mm
Width	360mm
Finish	Gloss White

- 1) There is sufficient void under this bath to accommodate a low level trap and waste pipe work.
- If it is necessary to bring waste pipe work out above the floor please seek advice from BC Designs prior to installation.
- 3) This bath has an overflow built into the body of the bath.
- 4) It is **not** possible to fit an overflow filler to this bath.



DELICATA

The Delicata is a modern take on the traditional slipper bath, giving you a comfortable bathing area in which to soak along with clean, contemporary lines. Cast in Cian® the Delicata will retain heat while you relax.

The Delicata Slipper bath comes with a push down waste in chrome.

£ 2,499.17 Exc. VAT

Code BAB020

DELICATA BASIN

£ 357.50 Exc. VAT £ 429.00 Inc. VAT

Code BAB120

Push down waste for basin

£ 39.17 Exc. VAT £ 47.00 Inc. VAT

Code WAS220

Specifications

Material	Cian® Solid Surface
Height	680mm
Length	1520mm
Width	715mm
Capacity	190 ltrs
Dry Weight	92 Kg
Finish	Gloss White
Mounting Type	Floor
Waste	Included



Basin:

Material	Cian® Solid Surface
Height	135mm
Length	450mm
Width	450mm
Finish	Gloss White

- There is sufficient void under this bath to accommodate a low level trap and waste pipe work.
- If it is necessary to bring waste pipe work out above the floor please seek advice from BC Designs prior to installation.
- 3) This bath has an overflow built into the body of the bath.
- 4) It is **not** possible to fit an overflow filler to this bath.



CONTEMPORARY ACRYMITE®

— *O* —

Our unique range of contemporary acrylic baths are manufactured using our exclusive Acrymite® system. Each bath is made using reinforced acrylic panels, joined seamlessly for a one-piece look, and because we only cover the join any 'wear and tear' scuffs and marks can be easily removed.



DINKEE

Dinkee by name, and by nature, this bath is a fantastic solution for small spaces. Because of its thin rim, the Dinkee offers a surprisingly spacious bathing area which is complemented by a seamless acrylic outer.

The Dinkee bath comes with a push down waste in chrome.

£ 1,107.50 Exc. VAT £ 1,329.00 Inc. VAT Code BAS012

Specifications

Material	Acrymite® Acrylic
Height	600mm
Length	1500mm
Width	780mm
Capacity	170 ltrs
Dry Weight	35 Kg
Finish	Gloss White
Mounting Type	Floor
Waste	Included

Important

- There is sufficient void under this bath to accommodate a low level trap and waste pipe work.
- If it is necessary to bring waste pipe work out above the floor please seek advice from BC Designs prior to installation.
- 3) Due to limited access between inner and outer this bath is supplied with a factory fitted push down waste in Chrome
- 4) It is therefore **not** possible to fit an overflow filler to this bath.

OVALI

The fantastic egg-shaped Ovali's thick rim makes a real statement in any contemporary bathroom designs. Now available in two sizes, it is sure to create quite the impression.

The Ovali comes with a push down waste in chrome.

1690mm

£ 1,032.50 Exc. VAT £ 1,239.00 Inc. VAT

Code BAS019

1805mm

£ 1,082.50 Exc. VAT £ 1,299.00 Inc. VAT

Code BAS020

Compatible overflow filler

We can add an overflow filler to this bath for you

£ 195.00 Exc. VAT £ 234.00 Inc. VAT

Code WAS305

Important

- 1) There is sufficient void under this bath to accommodate a low level trap and waste pipe work.
- 2) If it is necessary to bring waste pipe work out above the floor please seek advice from BC Designs prior to installation
- 3) This bath is supplied with a factory fitted push down waste in Chrome, unless an overflow filler is ordered as extra.

Specifications

Material	Acrymite® Acrylic
Finish	Gloss White
Mounting Type	Floor
Waste	Included

1690mm version:

600mm
1690mm
800mm
258 ltrs
45 Kg

1805mm version:

Height	600mm
Length	1805mm
Width	850mm
Capacity	258 ltrs
Dry Weight	45 Kg

38



PLAZIA

The Plazia has a thicker rim for a chunkier look for both modern and classic settings.

The Plazia comes with a push down waste in chrome.

£ 1,082.50 Exc. VAT £ 1,299.00 Inc. VAT

Code BAS040

Compatible overflow filler

We can add an overflow filler to this bath for you

£ 195.00 Exc. VAT £ 234.00 Inc. VAT

Code WAS305

Specifications

Material	Acrymite® Acrylic
Height	560mm
Length	1780mm
Width	800mm
Capacity	230 ltrs
Dry Weight	45 Kg
Finish	Gloss White
Mounting Type	Floor
Waste	Included

Important

- 1) When a trap is fitted to this bath, it will protrude below the floor level. Therefore, a small floor recess will have to be made under the bath to allow for that.
- 2) If it is necessary to bring waste pipe work out above the floor please seek advice from BC Designs prior to installation.
- 3) This bath is supplied with a factory fitted push down waste in Chrome.

SLIPP

A traditional slipper bath brought up to date with sweeping lines and smooth construction.

£ 1,082.50 Exc. VAT £ 1,299.00 Inc. VAT Code BAS035

Specifications

Material	Acrymite® Acrylic
Height	800mm
Length	1590mm
Width	675mm
Capacity	195 ltrs
Dry Weight	35 Kg
Finish	Gloss White
Mounting Type	Floor
Waste	Included

Important

- 1) The Slipp has limited space under the bath, therefore the waste outlet will always have to go beneath the floor. Please check when ordering.
- 2) This bath does not have an overflow.
- 3) It is therefore **not** possible to fit an overflow filler to this bath.

40



CHALICE

The spacious Chalice Major bath is the ideal bath for a long, luxurious soak. It has a built in tap ledge for your chosen brassware and is made from seamless acrylic.

The Chalice Major comes with a push down waste in chrome.

£ 1,249.17 Exc. VAT £ 1,499.00 Inc. VAT

Code BAS015

Compatible overflow filler

We can add an overflow filler to this bath for you

£ 195.00 *Exc. VAT* £ 234.00 *Inc. VAT*

Code WAS305

Specifications

Material	Acrymite® Acrylic
Height	560mm
Length	1780mm
Width	935mm
Capacity	270 ltrs
Dry Weight	40 Kg
Finish	Gloss White
Mounting Type	Floor
Waste	Included

Important

- 1) When a trap is fitted to this bath, it will protrude below the floor level. Therefore, a small floor recess will have to be made under the bath to allow for that.
- 2) If it is necessary to bring waste pipe work out above the floor please seek advice from BC Designs prior to installation.
- 3) This bath is supplied with a factory fitted push down waste in Chrome.

CHALICE

Chalice Major's younger brother, without tap ledge, is an oval bath with sweeping lines. It is crafted using the Acrymite® seamless system for a luxurious one-piece look.


The Chalice Minor comes with a push down waste in chrome.

£ 1,082.50 Exc. VAT £ 1,299 Inc. VAT Code BAS016

Specifications

Material	Acrymite® Acrylic
Height	590mm
Length	1650mm
Width	900mm
Capacity	240 ltrs
Dry Weight	38 Kg
Finish	Gloss White
Mounting Type	Floor
Waste	Included

- 1) There is sufficient void under this bath to accommodate a low level trap and waste pipe work.
- 2) If it is necessary to bring waste pipe work out above floor please seek advice from BC Designs prior to installation.
- 3) Due to limited access between inner and outer, this bath is supplied with a factory fitted push down waste in Chrome.
- 4) It is therefore **not** possible to fit an overflow filler to this bath.



VIADO

The simplicity of the Viado bath makes it a firm favourite and it is now available in three sizes.

The Viado comes with a push down waste in chrome.

1580mm bath £ 1,024.17 *Exc. VAT*

£ 1,024.17 Exc. VAT £ 1,229.00 Inc. VAT

Code BAS005

1780mm bath

£ 1,082.50 Exc. VAT £ 1,299.00 Inc. VAT

Code BAS010

1680mm bath

£ 1,049.17 *Exc. VAT* £ 1,259.00 *Inc. VAT*

Code BAS007

Note

- 1) When a trap is fitted to this bath, it will protrude below the floor level. Therefore, a small floor recess will have to be made under the bath to allow for that.
- 2) If it is necessary to bring waste pipe work out above the floor please seek advice from BC Designs prior to installation.
- 3) This bath is supplied with a factory fitted push down waste in Chrome.
- 4) It is **not** possible to fit an overflow filler to this bath.

Specifications

Material	Acrymite® Acrylic
Finish	Gloss White
Waste	Included
1580mm:	
Height	570mm
Length	1580mm
Width	740mm
Capacity	225 ltrs
Dry Weight	45 Kg
1680mm:	
Height	570mm
Length	1680mm
Width	740mm
Capacity	245 ltrs
Dry Weight	45 Kg
1780mm:	
Height	550mm
Length	1780mm
Width	800mm
Capacity	265 ltrs
Dry Weight	56 Kg

PARAMA

The Parama can be positioned against the wall, in the corner or completely freestanding for a sharp bathroom focal point.

The Parama comes with a push down waste in chrome.

£ 1,374.17 Exc. VAT £ 1,649.00 Inc. VAT

Code BAS030

Compatible overflow filler

We can add an overflow filler to this bath for you

£ 195.00 Exc. VAT £ 234.00 Inc. VAT Code WAS305

Specifications

Material	Acrymite® Acrylic
Height	600mm
Length	1800mm
Width	800mm
Capacity	220 ltrs
Dry Weight	63 Kg
Finish	Gloss White
Mounting Type	Floor
Waste	Included

Important

- 1) There is sufficient void under this bath to accommodate a low level trap and waste pipe work
- 2) If it is necessary to bring waste pipe work out above the floor please seek advice from BC Designs prior to installation.
- 3) This bath is supplied with a factory fitted push down waste in Chrome.
- 4) Taps cannot be fitted to the rim of this bath.

44



ANCORA

The Ancora is a versatile back-to-wall bath with numerous options. Compatible with a deck-mounted or overflow filler, the Ancora is a great space saving solution if you are unable to fit a freestanding bath into your bathroom scheme. The Acrymite® system gives it a completely seamless, gloss finish.

£ 1,290.83 *Exc. VAT* £ 1,549.00 *Inc. VAT*

Code BAS055

Compatible wastes

Push Down Chrome £ 99.17 Exc. VAT

Code WAS040

Code WAS305

Compatible Overflow Filler £ 195.00 *Exc. VAT* £ 234.00 *Inc. VAT*

Specifications

Material	Acrymite® Acrylic
Height	590mm
Length	1640mm
Width	760mm
Capacity	200 ltrs
Dry Weight	45 Kg
Finish	Gloss White
Mounting Type	Floor

Important

1) The Ancora's back rim measures 80mm. Many deck mounted taps can be mounted on this rim, however it is the customer's responsibility to check that they fit comfortably.

2) There is a void at the centre rear of the bath to allow for plumbing.

MURALI

The new Murali is a modern back-to-wall bath with upright sides for corner installation if required. Compatible with a deck-mounted or overflow filler, the seamless Murali is a great alternative to freestanding options.

£ 1,415.83 Exc. VAT £ 1,699.00 Inc. VAT

Code BAS022

Compatible wastes

Push Down Chrome £ 99.17 Exc. VAT £ 119 00 Inc. VAT

Code WAS040

Compatible Overflow Filler £ 195.00 *Exc. VAT* £ 234.00 *Inc. VAT*Code WAS305

Specifications

Material	Acrymite® Acrylic
Height	600mm
Length	1720mm
Width	740mm
Capacity	220 ltrs
Dry Weight	61 Kg
Finish	Gloss White
Mounting Type	Floor
Waste	Not Included

Important

- 1) The Murali's back rim measures 90mm. Many deck mounted taps can be mounted on this rim, however it is the customer's responsibility to check that they fit comfortably.
- 2) There is sufficient void under this bath to accommodate a low level trap and waste pipe work.

 46







BASIN STAND

The authentic Victrion stand has been cast in aluminium from an original and comes in a matt black finish, ready for painting. It comes with a grey granite worktop and ceramic underbasin as standard. Finish off the look with the matching Victrion mirror.

laterial (Aluminium
leight	840mm
ength	535mm
Vidth	720mm

The granite worktop comes with 3 tapholes only.

Matt black primed

£ 790.83 Exc. VAT £ 949.00 *Inc. VAT* Code DAA005

Painted to order

£ 955.00 Exc. VAT £ 1,146.00 *Inc. VAT* Code DAA005 + DAZ005

We recommend Farrow & Ball or Little Greene Paint Co. Exterior Eggshell finish. See page 50.



MIRROR

Complete the look with our Victrion cast aluminium mirror with bevelled glass which incorporates a distinctive BC logo in the top panel.

Material	Aluminium
Height	900mm
Width	497mm

Matt black primed

£ 299.17 Exc. VAT £ 359.00 Inc. VAT Code MIR004

Painted to order

£ 340.00 Exc. VAT £ 408.00 *Inc. VAT* Code MIR004 + DAZ105

We recommend Farrow & Ball or Little Greene Paint Co. Exterior Eggshell finish. See page 50.

Note

Each piece of stone or marble is hand cut, finished and polished to bring out its natural beauty. Due to the nature of this product, each countertop is unique and there will be variations from piece to piece. Colour and texture variations, such as blemishes, marks and pits are part of the character of natural stone and are not a sign of a lesser quality product.



ENGLAND



Add a splash of COLOUR

For those who like something a little bit different we also offer a bath painting service on our traditional Excelsior and Boat baths, and now, some Stands.

We methodically key the bath or stand, prime and then paint in your chosen shade in our dedicated workshop to order.

We recommend Little Greene Paint Company and Farrow & Ball colours in an exterior eggshell finish, however, if you would like to choose your own paint or RAL colour to match your scheme then please give us a call to check if it's suitable.

Please allow 14 working days for delivery of your painted bath or stand.

Note

Full colour swatches can be ordered directly from the Farrow & Ball or Little Greene Paint Company websites. RAL colours also available.

POPULAR COLOURS











BRASSWARE & ACCESSORIES

— *0* —

BC Designs have always been recognised for the authenticity of its products and so we introduce our fabulous range of Victrion brassware and shower products. Each piece incorporates the latest in ceramic 1/4 turn discs and thermostatic valve technology without compromising on style.

Brassware





VICTRION CROSSHEAD

With 1/4 turn ceramic disc technology



Victrion Crosshead Mono Basin Mixer

Chrome

£ 120.00 Exc. VAT £ 144.00 Inc. VAT Code CTA015



Victrion Crosshead 3 Hole Basin Mixer

Chrome

£ 179.17 Exc. VAT £ 215.00 *Inc. VAT* Code CTA025



Victrion Crosshead Bath Shower Mixer Wall or deck mounted

Chrome

£ 266.67 Exc. VAT £ 320.00 *Inc. VAT* Code CTA020



Victrion Crosshead 3 Hole Wall Mounted Bath Filler

Chrome

£ 177.50 Exc. VAT £ 213.00 *Inc. VAT* Code CTA030



Victrion Crosshead Basin Pillar Taps

Chrome

£ 69.17 Exc. VAT £ 83.00 Inc. VAT Code CTA005



Victrion Crosshead Bath Pillar Taps

Chrome

£ 85.00 Exc. VAT £ 102.00 *Inc. VAT* Code CTA010



Victrion Rigid Riser for Bath Shower Mixer

Chrome

£ 137.50 Exc. VAT £ 165.00 Inc. VAT Code CSB115

Make your choice from our excellent Victrion range to complete the look of Classic bathrooms. Fully guaranteed for piece of mind.

All Lever and Crosshead taps include both domed and exposed collars in the box to give you a complete choice. See right.



Domed



Exposed

LEGS

VICTRION LEVER

With 1/4 turn ceramic disc technology



Victrion Lever Mono Basin Mixer

Chrome

£ 138.33 Exc. VAT £ 166.00 Inc. VAT Code CTB115



Victrion Lever 3 Hole Basin Mixer

Chrome

£ 197.50 Exc. VAT £ 237.00 Inc. VAT Code CTB125



Victrion Lever Bath Shower Mixer Wall or deck mounted

Chrome

£ 298.33 Exc. VAT £ 358.00 Inc. VAT Code CTB120



Victrion Traditional Cast Bath Legs

Chrome

£ 175.00 Inc. VAT £ 210.00 Exc. VAT Code CTW905



Victrion Lever 3 Hole Wall Mounted Bath Filler

Chrome

£ 199.17 Exc. VAT £ 239.00 Inc. VAT Code CTB130



Victrion Lever Basin Pillar Taps Chrome

£ 82.50 Exc. VAT £ 99.00 Inc. VAT Code CTB105



Victrion Lever Bath Pillar Taps

Chrome

£ 94.17 Exc. VAT £ 113.00 *Inc. VAT* Code CTB110



Victrion Traditional Bath Legs with adjustable shrouds

Chrome

£ 99.17 Exc. VAT £ 119.00 *Inc. VAT* Code CTW910

Note

* These legs are for hiding pipework only and will not support the weight of a bath shower mixer. They are mainly for use with baths with tapholes.

Brassware

SHOWERS













Victrion Twin Concealed Shower Valve

Chrome

£ 199.17 Exc. VAT £ 239.00 Inc. VAT Code CSA020



Victrion Triple Concealed Shower Valve

Chrome

£ 238.33 Exc. VAT £ 286.00 Inc. VAT Code CSA030



Victrion Twin Exposed Shower Valve

Chrome

£ 249.17 Exc. VAT £ 299.00 Inc. VAT Code CSA025



Victrion Straight Wall Shower Arm

Chrome

345mm projection £ 29.17 Exc. VAT £ 35.00 Inc. VAT





Victrion Arch Shower Arm

Chrome 310mm projection £38.33 Exc. VAT

£ 46.00 Inc. VAT

Code CSC220



Victrion Ceiling Mounted Shower Arm

Chrome 150mm projection £ 55.00 Exc. VAT

£ 66.00 *Inc. VAT*

Code CSC215

Shower Head Chrome £ 175.00 Exc. VAT £ 210.00 Inc. VAT

Code CSC210

Victrion 12 Inch



Victrion 8 Inch Shower Head

Chrome

£ 66.67 Exc. VAT £ 80.00 Inc. VAT Code CSC205

Make your choice from our excellent Victrion range to complete the look of Classic bathrooms. Fully guaranteed for piece of mind.





Victrion Triple Valve with Shower and Spout Bath Filler With 8" Showerhead

Chrome

£ 620.83 Exc. VAT £ 745.00 Inc. VAT Code CSA005



Victrion Superbe Fixed Riser Kit With 8" Showerhead and Handset

Chrome

£ 258.33 Exc. VAT £ 310.00 Inc. VAT Code CSB120



Victrion Rigid Riser with 6 Inch Head Chrome

£ 85.00 Exc. VAT £ 102.00 *Inc. VAT* Code CSB110



Victrion Slide Rail Kit and Handset

Chrome

£ 99.00 Exc. VAT £ 108.00 *Inc. VAT* Code CSB105



Victrion Oval Shower **Curtain Ring**

Material	Chromed
	Stainless
	Steel
Height	347mm
Width	685mm
Length	1094

£ 320.83 Exc. VAT £ 385.00 *Inc. VAT* Code CSD310



Victrion Arch Shower Curtain Ring

Material	Chromed
	Stainless
	Steel
Height	347mm
Width	642mm
Length	1036

£ 185.00 Exc. VAT £ 222.00 *Inc. VAT* Code CSD305

Overflow &

WASTES

Please allow up to 3-4 weeks for special finishes



Exposed bath waste /plug & chain with overflow pipe

Chrome

£109.17 Exc. VAT £ 131.00 Inc. VAT Code WAS030

Polished Nickel

£150.83 Exc. VAT £ 181.00 Inc. VAT Code WAS033

Gold

£165.83 Exc. VAT £ 199.00 Inc. VAT Code WAS032



Push down exposed extended waste

Chrome/Gold POA /Nickel POA

£149.17 Exc. VAT £ 179.00 *Inc. VAT* Code WAS050



Exposed low bath trap with adaptor & pipe

Chrome

£99.17 Exc. VAT £119.00 Inc. VAT Code WAS080

Polished Nickel

£124.17 Exc. VAT £ 149.00 Inc. VAT Code WAS083

Gold

£124.17 Exc. VAT £ 149.00 Inc. VAT Code WAS082

Concealed plug & chain bath waste

Chrome

£28.33 Exc. VAT £ 34.00 Inc. VAT Code WAS020

Polished Nickel

£44.17 Exc. VAT £ 53.00 Inc. VAT Code WAS023

Gold

£44.17 Exc. VAT £ 53.00 Inc. VAT Code WAS021



Click clack basin waste Spare waste for Cian Baths with overflow

Chrome

£65.00 Exc. VAT

£ 78.00 *Inc. VAT*

Code WAS115

Chrome

£39.17 Exc. VAT £ 47.00 Inc. VAT Code WAS220

for Cian® basins



Push down concealed bath waste & overflow

Chrome

£99.17 Exc. VAT £ 119.00 *Inc. VAT* Code WAS040

Polished Nickel

£129.17 Exc. VAT £ 155.00 Inc. VAT Code WAS042

Gold

£165.83 Exc. VAT £ 199.00 Inc. VAT Code WAS044



BC Overflow Filler

Chrome, Special Finishes available on request

£195.00 Exc. VAT £ 234.00 Inc. VAT Code WAS305

OUR SHOWERS

The BC Designs Victrion Shower valves are not just good looking! Our twin, triple and dual control shower valves are manufactured in the UK by a dedicated team. By installing one of our shower valves, you can enjoy the following benefits:

Industry certified

Our concealed twin, triple and dual control shower valves are TMV approved. All Thermostatic valves are WRAS Approved.

TMV2

TMV2 approval means the shower will maintain the preset temperatures even if the water pressure varies when other appliances are used, preventing domestic hot water scalding.

TMV3

TMV3 approval means that the shower meets Government health & safety requirements for use in public places such as schools, hospitals etc. Together, they ensure that our showers offer peace of mind and safe showering for all the family.

Safety for all the family

- Thermostatic control to +/- 2 degrees even if the temperature or incoming pressures fluctuate
- Full thermal protection to prevent scalding even in the event of hot or cold water failure
- In the event of hot or cold water failure, the valve will shut down the water supply

Reliability

- Accurate flow control
- Excellent flow rates even at low pressure. Victrion showers can deliver 5.5 litres of water per minute at 0.1 bar pressure
- The patented thermostatic cartridge is highly resistant to calcium build-up - even in hard water areas

Ease of installation

BC Designs Victrion Thermostatic Shower Valves contain a patented cartridge – which makes them simple to install and easy to maintain after installation.

• The cartridge is fully reversible, meaning if hot and cold supplies are the wrong way round, it doesn't need re-plumbing. Simply remove the cartridge, turn 180° and replace.

Guarantee

Victrion shower valves come with a 10 Year Guarantee. Visit our website for Terms and conditions.

www.bcdesigns.co.uk







SAFE LIGHTING GUIDE

This guide is designed to help you in selecting safe lighting for your bathroom, shower or sauna. In fact any area inside the home that may potentially come into contact with water.

To find out more, please study the lighting zone guide opposite.

THE ZONE SYSTEM

For the purposes of safe lighting, the bathroom or shower area is divided into ZONES. The zones are numbered according to the distance away from a source of water.

Zone $\overline{0}$

(IP68 submersible to 9 metres)

The ultimate in watertight fittings. Suitable for saunas, steam rooms or to be mounted underwater (down to 9 metres).

Zone 1

Zone 2

(IP65 jetproof)

Should be fitted where the fitting may be subjected to a jet of water, for example from a shower handset.

(IP44 splashproof)

Should be fitted wherever the fitting may be splashed. Anywhere within 0.6 mtrs of a basin or similar water source.

Other Areas

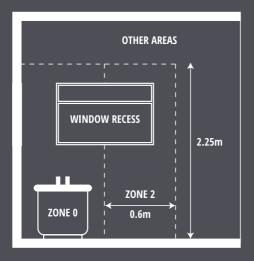
For all other areas where jets or splashes of water will not occur.

The information presented is intended as a simple guide only. BC Designs takes no responsibility for incorrectly installed luminaires. Any final decisions about installation should be taken by a Part P

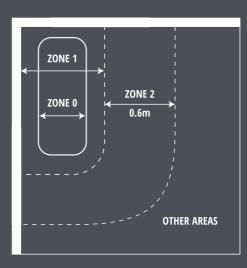
BS 7621:2008 Requirements for electrical installations, IEE wiring regulations 17th edition was published in January this year. Installations designed after the 30th June 2008 are to comply with BS 7671:2008

Visit www.theiet.org for more information

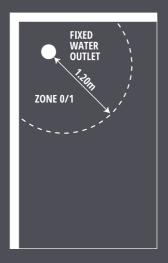
Elevation view of bath tub



Plan view of bath tub



Plan view of shower



Please consult with a qualified electrician before purchase or installation.

Sockets &

LIGHTING



SHAVER SOCKETS

Other Areas



Rounded shaver socket

Material	Chrome
Height	150mm
Width	90mm

£75.00 Exc. VAT £ 90.00 Inc. VAT Code SS010



Flat front shaver socket

Material	Chrome
Height	148mm
Width	88mm

£75.00 Exc. VAT £ 90.00 Inc. VAT Code SS015



Screwless shaver socket

Material	Chrome
Height	150mm
Width	90mm

Code SS020



£82.50 Exc. VAT £ 99.00 Inc. VAT

Note

All shaver sockets are dual voltage 240v/110v and available in a chrome finish only.

Depending on supply, the front plate may differ from the one shown.

LED LIGHTS

Zone 1

LED Lyte IP IP65

Brushed Aluminium

£44.17 Exc. VAT £ 53.00 Inc. VAT



Warm white Code LED202



PLU/PP/350 1-9 (Plug & Play) For LED Lyte

£ 45.00 Inc. VAT Code LED911

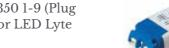


The LED Lyte IP is a popular choice for lighting effects. This IP65 version features an updated look, high performance light output and fully waterproof aluminium housing making it suitable for Zone 1. This mini LED can be fitted into walls or used as a downlighter and is fully jet proof, giving an equivalent output of 9.5W compared to halogen.

Note

This fitting is not suitable for floors where water will pool permanently.

Other colours available to order. Prices on request.



LED Lyte 1m Extension



£37.50 Exc. VAT

£3.75 Exc. VAT £ 4.50 Inc. VAT Code LED948

FOR DIMENSIONS AND INSTALLATION INSTRUCTIONS VISIT OUR WEBSITE WWW.BCDESIGNS.CO.UK 61

The IP68 LED GL019 light is perfect for use as a step light, ground light or downlight in interior, exterior and submerged (zone 0) situations. The GL019 is available in a choice of 6 LED colours and is manufactured using marine grade stainless steel with 5mm toughened walk over glass, sealed for life. IP68 to 1 bar water pressure down to 9m water.

GL019F Flood IP68 LED

Stainless Steel

£75.83 Exc. VAT £ 91.00 *Inc. VAT*



GL019 SPOT IP68 36mm Groundlight LED (Series)

Stainless Steel

£75.83 Exc. VAT £ 91.00 Inc. VAT



Neutral White Code LED092

Warm white Code LED098

Note

Other colours available to order. Prices on request.

Neutral White Code LED079

Warm white Code LED085

Code LED083

Note

Other colours available to order. Prices on request.

PLR/350 1-5 Round DC Supply 1 - 5 units

£35.00 Exc. VAT £ 42.00 Inc. VAT Code LED910



Note

Wire in series. To be used with power supply LED910 1-5 (supports up to 5 units) The GL019 is supplied with 1m x 0.35mm red & black teflon cable supplied. Width 40mm cut out 31mm - depth 35mm.

Important

This product will be destroyed immediately if not used in conjuction with the correct 350mA power supply. DO NOT use with constant voltage driver or transformer.

CONTROLS

Other Areas

PDC Dimmer Module For Series Wired LEDS 1-6 Units

UNIDRIVE 350mA dimming driver.

£57.50 Exc. VAT £ 68.60 *Inc. VAT* Code LED940



PLD Uni-Drive 350ma Dimming Driver (Series Only)

£110.83 Exc. VAT £ 133.00 Inc. VAT Code LED921



Incorporated dimmer switch with ON/OFF feature. Fits in most For use with PDC dimmer module. (LED940 opposite).

LEDSEAL LED DOWNLIGHTS

Ledseal IP65 LED Downlight

Zone 1 / Zone 2

- · IP65 jetproof
- 34° beam angle
- Fire-Rated Zone 1
- Ready-wired LED driver
- Part B, C, E, L & P compliance
- Only 8w power consumption

- Straight to mains connection
- Brighter than a 50w GU10
- · Easy terminal push fit
- Dimmable to 30%
- 5 year guarantee



£ 59.99 Exc. VAT £ 71.99 Inc. VAT Code ADE415

White

£ 58.33 Exc. VAT £ 70.00 Inc. VAT Code ADE416

Note

Light output: warm white (3000° Kelvin)



Ledseal IP20 LED Downlight Tilting Other Areas

- Fire-Rated
- 34° beam angle
- IP20 other areas
- Ready-wired LED driver
- Suitable for outside areas
- Part B. C. E. L & P compliance
- Only 8w power consumption
- connection

Straight to mains

- Brighter than a 50w GU10 • Easy terminal push fit
- Dimmable to 30%

Chrome

£62.49 Exc. VAT £ 74.99 Inc. VAT Code ADE410

White

£60.83 Exc. VAT £ 73.00 Inc. VAT Code ADE411

Light output: warm white (3000° Kelvin)

standard wall boxes (not supplied). Dimmer for use with PLD

VISIT OUR WEBSITE



For technical specifications, installation instructions or more information please visit our website.

www.bcdesigns.co.uk



IMPORTANT INFORMATION

Terms of Trading

BC Designs will not normally sell directly to the consumer, for this reason our published terms and conditions relate to the supply of goods to retail outlets. Therefore terms and conditions applicable to the end user are also those offered by the outlet from where you purchase the item and may vary. For this reason end users should always refer any issue to the point of purchase in the first instance.

Guarantee and Warranty

We offer a 2 year guarantee against manufacturing faults on all lighting products and wastes in this brochure. This may be enhanced by warranties offered by the manufacturer, however it is important that you follow the manufacturers instructions in registering for any such benefits. We offer a 10 year guarantee against manufacturing faults on our unique range of baths and non electrical products. In either instance all products must be fitted in accordance with both the instructions and any relevant regulations in the jurisdiction in which they are fitted, and they are supplied for normal domestic use only.

We do not cover products against fair wear and tear, misuse, incorrect usage, incorrect installation, incorrect specification, malicious or accidental damage, negligence or lack of servicing. In all case guarantees and warranties are not transferable. Proof of purchase will be required to validate any claim. No claim greater than the purchase price paid to BC Designs or for consequential loss will be entertained by BC Designs, except where negligence on the part of BC Designs is proven.

Printing Accuracy

Prices are for guidance and are correct at the time of going to print, but do not constitute a formal offer as prices may have to change due to unforeseen circumstances. Accordingly all prices are those ruling at the date of despatch. Photographs in this brochure are studio posed in a setting intended to demonstrate the ambiance and look of the main product featured, unless otherwise stated. All items used to dress the shot are photographers props and therefore we are unable to advise on them.

Availability

We aim to maintain stock of all items in this brochure at all times. However, the majority of items contained herein are produced in small volume and in specialist circumstances and can therefore be affected by significant lead times. Availability should be checked at the time of ordering and before making any commitment to installation.

Measurements and Specs

All measurements are given for guidance only. Variation may occur either due to manufacturing tolerances, specification change, error or admission. We reserve the right to change specifications at any time.

For this reason it is recommended to check critical dimensions with BC Designs prior to ordering. BC Designs will not accept any liability where there is no prior written advice of critical requirements.

Returning Goods

Items which are unsuitable or not required may be returned subject to the following

- 1) BC Designs must be contacted prior to any item being returned and return documentation obtained. BC Designs will not accept any responsibility where this requirement has not been complied with.
- 2) The original BC Designs invoice number must be quoted when contacting BC Designs. BC Designs will only deal with the persons to whom the product was originally invoiced.
- 3) The item to be returned must be in perfect re-saleable condition when received at BC Designs. We will not accept any items for return which has been fitted, used or is in a condition other than that which it was supplied.
- 4) The retail packaging must be unmarked and in good condition. For this reason it is wise to retain all packaging materials and to open packaging with care.
- 5) It is not the responsibility of BC Designs to organise or pay for the return of goods in these circumstances

- In selecting a suitable method for return consideration should be given to proper insurance as BC Designs cannot accept liability for goods damaged in transit.
- 7) Responsibility for packaging the item in a suitably robust fashion lies with the sender. If there is any doubt as to what a suitably robust fashion means please contact BC Designs for specific packaging advice.
- 8) Items damaged in transit will not be accepted for refund/credit.

Claims After Installation

No claims will be entertained other than for a genuine manufacturing fault after installation has commenced. Visible marks, scratches, impact damage, discolouration through chemical contamination, etc will not be accepted as genuine manufacturing faults.

Therefore all products should be carefully inspected for visible damage prior to installation. Proper care should then be taken to protect the product from damage during installation and through to commissioning.

Authenticity

It is in the nature of some items in this brochure that they are made using techniques rarely in common use today. This is to recreate an authentic period look. This should not be confused with mass produced featureless product and thus construed as imperfect. Where applicable this is highlighted in our information on individual products.

Delivery

We use third party carriers and offer a basic two day service for all deliveries.

With the exception of overseas and outlying areas, all deliveries within Mainland Britain which are at a value higher than £125 net and to a commercial address for delivery between 9am and 5:00pm will be delivered FOC.

Deliveries to private addresses and those requiring additional service in excess of those described above will incur additional charges. Please contact our Sales Office with your requirements of a quote.

Orders for less than £125 net will incur a carriage charge of £8.95.

Damage in Transit

We do not use our own transport. Therefore there is a limited time in which we can make a claim for any damage in transit against carriers. For this reason outer packaging should be inspected for obvious signs of damage before accepting delivery, and regardless all items should be opened and inspected within 3 days of receipt. We cannot accept claims for damage in transit after this, nor will we accept any responsibility once goods have been passed to a third party without prior inspection. It is the responsibility of the Showroom to inspect the goods BEFORE they deliver to a customer.

Inspection

All products supplied by BC Designs are carefully inspected prior to shipping, and every care is taken over packaging and carriage to ensure they arrive in good condition. However, sometimes things can go wrong, so for that reason it is important that proper care is taken on receipt to inspect the outer packaging for damage before signing for the item in good order. In any case, the package should be opened and the contents inspected within 3 days of receipt, as no claims for damage in transit can be entertained after that time.

No item should be passed to a third party without first ensuring it is in good order by thorough inspection. BC Designs will not accept any claim for damage outside of the 3 day window, and most especially if goods have also been transferred to the care of a third party without inspection.

Your rights

Any agreement between BC Designs and the Customer shall be subject to and governed by the domestic Law of England. No agreement between BC Designs and the Customer can be deemed to be binding howsoever proposed or made in the event that such agreement is found to conflict with English Law

Full Terms and Conditions of supply are available on request.

64

INFORMATION

GRANITE WORKTOPS

Each piece of stone or marble is hand cut, finished and polished to bring out its natural beauty.

Due to the nature of this product, each countertop is unique and there will be variations from piece to piece. Imperfections, such as blemishes, marks and pits are part of the character of natural stone and are not a sign of a lesser quality product. Immense pressure has formed this material over millions of years and there will be metallic deposits of quartz, felspar, silica and mica which may show in the surface of the worktop.

Each countertop is carefully sealed and waterproofed for bathroom use. You must reseal your granite countertop regularly... At least on a twice yearly basis, or when water seems to be soaking into the surface.

Maintenance

- For regular cleaning and maintenance, you should clean your granite countertop at least once a week with soapy water.
- Clean up liquid spills promptly to avoid any surface damage. Some liquids, such as alcohol and medication have high acid contents so can damage granite surface if left for any length of time

- Examples of products that must be cleaned up promptly include:
- Nail Polish Remover
- Perfume & Cologne
- Toilet Cleaner
- Toothpaste
- CI.
- Shaving cream or foam
- Drain Cleaner
- Hair colouring products
- Check the chemical content of your cleaning products to make sure they do not contain abrasives or lacquer removing materials.
- Use coasters under drinking glasses to avoid leaving unwanted surface marks.
- DO NOT stand on granite worktops or place very heavy items on top. Place protective pads under weighty objects such as ceramics or appliances.
- DO NOT place hot items on your granite surface.

In the interest of product improvement, BC Designs reserves the right to make changes to dimensions and materials at any time. Please check the website for undates before ordering

THE BATH MAKERS

bcdesigns

...and relax

Phone +44 (0)1206 827100 Email sales@bcdesigns.co.uk Fax +44(0)1206 827800 Web bcdesigns.co.uk











+44 (0)1206 827100

sales@bcdesigns.co.uk

+44 (0)1206 827800

bcdesigns.co.uk





